FREESTANDING SCREENS | LOG HOLDERS | TOOL SETS | HOODS | LINTELS



Fireplace Screens Accessories





From the Heart of the Craftsman....















THE TRADITIONAL COLLECTION IS DESCENDED FROM STOLL'S TIME HONORED ORIGINAL DESIGN. THIS HIGHLY POPULAR COLLECTION COMBINES QUALITY CONSTRUCTION, EXCELLENT PERFORMANCE, AND EXCEPTIONAL VALUE.


This collection can be finished in a decorator's palette of 15 high temperature powder coat finishes and/or 8 Solid Brass Overlay Finishes that are precisely fitted around each component. Hundreds of combinations are possible to compliment your decor.












COLONIAL HANDLE Handles on Centerbar



COLONIAL WORKING DOOR ARCH Charcoal



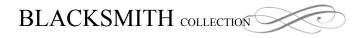



The Colonial Collection takes it's styling cues from the Colonial days of our nation. An Intricate "Post & Beam" design coupled with smooth straight lines define this Collection.

The Colonial Collection is available in Rectangle, Arch, Convex, and Triple Panel Styles. All Screens come standard with Perforated Mesh. Options include Working Doors, decorative Designs, and choice of Handles.













▲ OLD WORLD HINGE Weathered Brown & Oil Rub Bronze




BLACKSMITH WORKING DOOR ARCH Weathered Brown & Oil Rub Bronze w/ Contemporary Handles





The New Blacksmith Collection is rich with detail and depth. The design is enhanced with wrought Iron Embellishments in the style of the rustic craftsman equipped with forge, hammer & anvil.

Combine a timeless, "Old-World" design with modern precision. Choose from a combination of 15 High-Temp Powder Coat finishes to create your hand-crafted, custom, freestanding screen.



RIVETS & BANDING Bronzed Iron



BLACKSMITH TRIPLE PANEL
Bronzed Iron







AGED IRON DETAIL Clear Natural





▲ AGED IRON WORKING DOOR ARCH W/ AGED IRON HANDLES Clear Natural





From the Blacksmith's forge, this collection invokes memories of the hand craftsmanship of days gone by. Each component of the screen is heated and hand forged to a unique finish. This distressed iron texture exudes a rustic charm and warmth unequaled by any other; a true Heirloom quality product.

UR HAND-FORGED COLLECTION IS PROUDLY CRAFTED IN THE USA, AND IS AVAILABLE IN RECTANGLE, Arch, Convex, And Triple Panel styles. Screens come standard with Perforated Mesh.





Forged Triple Panel *Textured Black*







▲ TRADITIONAL LOG HOLDER *Shown in Textured Black* 16"h x 12"w

> TWISTED ROPE TOOLSET Shown in Oil Rubbed Bronze 32" tall





TRADITIONAL HEARTH CENTER Shown in Copper Vein 30"h x 12"w









COLONIAL LOG HOLDER Shown in Copper Vein





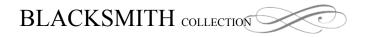


COLONIAL HEARTH CENTER Shown in Vintage Vein 30"h x 12"w



COLONIAL TOOL HANGER Shown in Matte Black 25" tall





BLACKSMITH TOOL SET Shown in Vintage Vein 30" tall





V BLACKSMITH TOOL HOOKS

Shown in Matte Black w/ Vintage Vein Tools 28" tall



BLACKSMITH HEARTH CENTER Shown in Vintage Vein 30"h x 12"w





▼ Forged Log Holder Shown in Clear Natural 16"h x 12"w



Forged Tool Set Clear Natural 30"h x 10w



Forged Wood Cart Shown in Textured Black 40"h x 26"w Forged Tool Hooks Shown in Clear Natural 28" tall

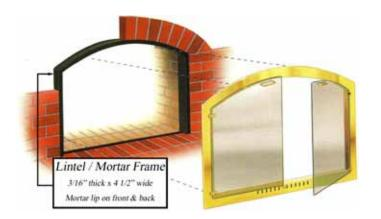


Forged Hearth Center Shown in Charcoal 30"h x 12"w









A PERFECT FIT. EVERYTIME.

MORTAR FRAMES ARE THE PERFECT ACCESSORY FOR NEW CONSTRUCTION. YOUR MASON WILL LOVE THE EASE WITH WHICH HE CAN BUILD A SYMMETRICAL FIREPLACE OPENING THAT ALLOWS A PERFECT FIT OF BEAUTIFUL STOLL GLASS ENCLOSURES.

 $S_{\rm ARCH} S_{\rm ARCH$



EMBER GRATE 6" Clearance 17" Depth Fireplace Grates **V**



ZC GRATE 3" Clearance 11" Depth



CONTOURED GRATE 4.5" Clearance 16" Depth

H EAVY DUTY, 3/4" METAL BARS ARE CAREFULLY WELDED BY OUR OWN CRAFTSMAN RESULT-ING IN THE QUALITY YOU'VE COME TO EXPECT FROM STOLL. AVAILABLE IN SIX SIZES, FROM 6 BAR (20") UP TO 11 BAR (42") WITH FEATURES LIKE SELF-FEEDING GRATES AND EMBER SHELF.

Fireplace Hoods **V**



PROTECTION . BEAUTY

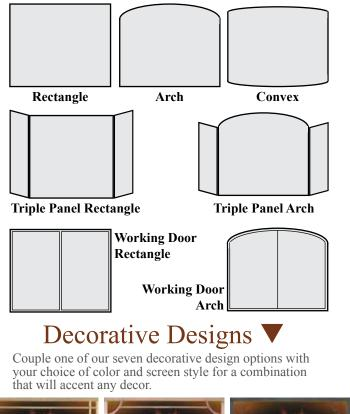
Stoll's Fireplace Hoods are designed to protect fireplace surrounds, especially in the high heat application of Direct Vent Fireplaces.

Available in any Stoll Powder Coat or Overlay Finish to compliment your Fireplace Door. Mounting Hardware included.

> Stock Widths of 35", 39", 43", 47", & 51" Custom Widths available.

Screen Styles

Each collection is available in your choice of seven styles. Ranging from the standard flat guard (Rectangle) to the complex Triple Panel Arch, our freestanding screens can be completely customized.








Window Pane



Leaf



Floral

Full Scroll

C-Scroll



Each Powder Coat Finish is baked on for long lasting beauty. Scratch resistance and true color consistency make powder coating the most durable finishing process in the industry.

, , , , , , , , , , , , , , , , , , ,		
Copper Vein	Silver Vein	Nickel Vein
Gold Vein	Rustic Vein	Vintage Vein
Burnished Iron	Charcoal	Tex. Black
Bronzed Iron	Rust Patina	Wea. Brown
Bone Taupe	Matte Black	Oil Rub Bronze
-		

Overlay Finishes **V**

The solid overlay material can completely cover a screen frame or be used as a trim. Overlay finishes are available only with the Traditional Collection screens.





Arch Window Pane



Each collection (except Traditional) has it's own style of handles and feet which enhances the unique look of each collection. Handles from our standard selection are also available.



A.Square **B.**Wire **C.**Contemporary **D.**Decorative E.Designer F.Spiral G.Strap H.Craftsman

I.Old World* J.Forged* K.Colonial*



CUSTOM SCREEN DETAILS

Collection	Main Frame	Frame Width	Additional Frame Characteristics	Special Features	Overlay	Powder Coat	Special Handles
Traditional	3/16″ Bar Iron	1.25″	Straight & Contemporary	Available in Stainless Steel Frame and Screen	\checkmark	\checkmark	n/a
Colonial	1.25″ Square Posts	1.25″	3/16" Horizontal Bars between Posts	Decorative Caps on Posts	n/a	\checkmark	Colonial
Blacksmith	3/16" Bar Iron	2″	1.25″ x 3/16″ Decorative Banding	Blacksmith Rivets	n/a	\checkmark	Old World
Forged	3/16″ Forged Iron	1.25″	Heated and Hand Forged	Forged or Aged Iron Finish	n/a	\checkmark	Forged

- Working Doors: all screens are available with the Working Doors Option. Upcharge will apply. Screens with working doors may need to be mounted with lintel clamps or magnets, or have the feet bolted to the floor.
- Mesh Panel: select from your choice of Woven Wire Mesh or Perforated Metal (default).
- Handles: select your choice from regular handles or special, collection specific handles (default).
- Flat or Convex: recommended screen size is 2" wider and 1" higher than fireplace opening size. Adjust for customer preference.
- Triple Panel: recommended center panel is 10" less than fireplace opening; side panel wings available in 8", 10", or 12" widths.





Stoll Fireplace Inc

153 Hwy. 201 Abbeville, SC 29620 Phone: 800.421.0771 Fax: 864.446.2172 Web: www.stollfireplaceinc.com Email: sales@stollfireplaceinc.com



Your Authorized

Stoll Dealer:

Original screen designed and built by William F. Stoll, Sr. in 1969.

Stoll Fireplace Inc. was established in 1969 by Mr. William F. Stoll, Sr. A family owned and operated business, it began with one man's need for a screen that would fit his extra large fireplace.

TODAY, STOLL MANUFACTURES A COMPLETE LINE OF FIREPLACE PRODUCTS THAT ARE RETAILED ACROSS AMERICA. FROM GLASS ENCLOSURES, TO LOG HOLDERS, FROM HEAT EXCHANGERS TO FREE-STANDING SCREENS, OUR HAND-MADE PRODUCTS ARE THE EPITOME OF QUALITY.

Above all, Mr. William F. Stoll, Sr.'s Christian values continue to be the guiding principles of the company's ethical standards, customer satisfaction, and product quality.